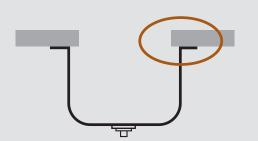
SINK REVEAL OPTIONS

NEGATIVE REVEAL

The countertop edge extends over the edge of the sink, hiding the sink rim.

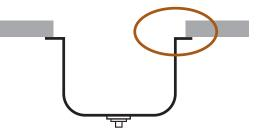
NOTE: A 1/8" Negative Reveal is Classic Rock's standard reveal. If you would prefer any other reveal, you need to notate that in the appropriate space on the confirmation sheet.



POSITIVE REVEAL

The countertop edge sits back from the edge of the sink, exposing the sink rim.

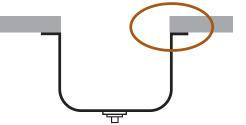
NOTE: Not all sinks allow the option of a Positive Reveal. If the sink rim is unfinished, this reveal will not look correct.



EQUAL / FLUSH REVEAL

The countertop edge and the edge of the sink are APPROXIMATELY equal.

NOTE: Due to the nature of quartz/natural stone, an absolutely equal reveal cannot be expected.





HARRISBURG 931 Dana Dr Harrisburg, PA 17109 P 717.766.6011 F 717.766.6544 ClassicRockFab.com

MECHANICSBURG

135 W Allen St Mechanicsburg, PA 17055 P 717.766.6011 F 717.766.6544

PITTSBURGH

250 W Kensinger Dr, Ste 200 Cranberry Township, PA 16066 P 724.831.5331 F 724.382.8884

NEW JERSEY

7 Enterprise Ct Sewell, NJ 08080 P 856.395.0999 F 717.766.6544